



High-Performance PXI Multiport Vector Network Analyzer (VNA)

Innovative solution

Today's measurement requirements of components or modules used for wireless communication are getting more complicated based on growing technology and multi-carrier and multi-band coverage needs. The Keysight M9485A PXI multiport VNA is an ideal solution that provides flexible and scalable configuration, and solves your increasing challenges. Adapting independent source and receiver configuration, it offers the best measurement performance in multiport network analysis. Using the latest converged software platform that leverages the best attributes of the ENA and PNA families, it also offers comprehensive functions to test multiport components like front-end modules, filters, and switches. Build the production line with the M9485A and drive down the cost of test.

Best-in-class performance for multiport testing

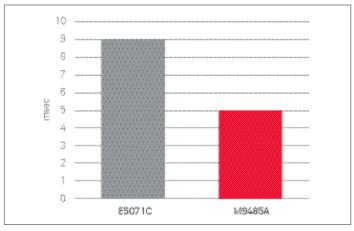
The M9485A has best-in-class fast measurement speed and wide dynamic range, as well as Keysight VNA's common high stability and low trace noise for multiport testing. It helps you achieve the lowest cost of test with fast throughput, high accuracy, better yields and less down time.

| Product feature | Product performance (typ.) | Fast throughput | High accuracy | Better yield | Less down time |
|--------------------|---|--------------------|------------------|-----------------|-------------------|
| Fast speed | Max 5 msec @ 201 point, full 2-port calibration | Yes | | | |
| Wide dynamic range | Up to 142dB @ 10 Hz IFBW | Yes | Yes | Yes | |
| High stability | Min 0.005 dB/°C | | Yes | Yes | Yes |
| Low trace noise | Min 0.001 dBrms @ 10 kHz IFBW | Yes | Yes | Yes | |



Fast speed

The M9485A's measurement speed increases throughput and decreases cost of test, especially in high-volume manufacturing, with best-in-class measurement speed in multiport network analysis.





0 -20 E5071C+E5092A -40 M9485A -60 ĝ -80 53 -160 1 G 1.05 G 1.1 G 1.15 G 950 N 12G Frequency (Hz)

Figure 2. Wide dynamic range²

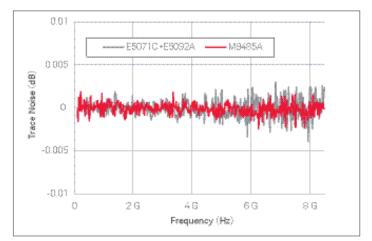


Figure 3. Low trace noise³

Wide dynamic range

Wide dynamic range not only helps increase throughput of high rejection device test, but also improves test accuracy and yield. M9485A has up to 142 dB² dynamic range, best-in-class in PXI VNA, and comparable to the best bench-top VNAs.

Low trace noise and high stability

The M9485A inherits excellent low trace noise and high stability, common factors to all Keysight VNAs. Low trace noise of 0.001 dBrms³ enables fast and accurate measurements. High stability of 0.005 dB/°C⁴ increases calibration interval time and maintains accurate measurement performance, which decreases the operation down time for calibration.

- 1. 1601 pts, linear sweep, full span, full 2-port calibration, typical
- 2. IFBW 10 Hz, max output power, typical
- 3. IFBW 10 kHz, max output power, typical
- 4. Up to 3 GHz, typical

Flexible Multiport Configuration with Full N-Port Correction

You can customize the M9485A to measure your DUTs most effectively. The M9485A supports from 4-port to 24-port configurations and users can easily increase or decrease the number of ports by adding, re-assigning, or removing modules in the system according to current and future test needs.

4 to 12 ports with one chassis

14 to 24 ports with two chassis



Figure 4. 6-port configuration



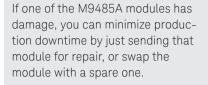
MSTRATI

Figure 6. 24-port configuration



Figure 5. 12-port configuration

The M9485A is a true multiport VNA with up to 24 ports, independent receivers at each port. This configuration drastically decreases the total number of sweep times for multiport measurements compared to a switch matrix based solution. For example, a 16 port measurement takes 16 sweeps for the M9485A, but takes up to 240 sweeps for a 2-port VNA with a switch matrix. By using the M9485A, you can dramatically increases test throughput.



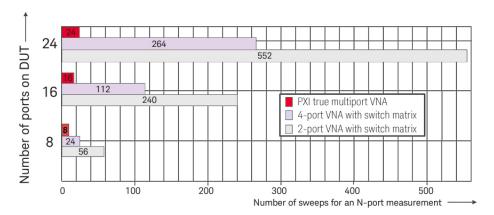


Figure 7. Number of sweeps comparison

Multiport measurements

The M9485A uses the latest Keysight VNA software platform. It helps you set and measure multiple traces easily and intuitively. Up to 200 measurement channels and unlimited traces setups enable setting flexible multiport measurements. A guided calibration menu and copy channel feature enable full N-port calibrations and set stimulus conditions quickly.

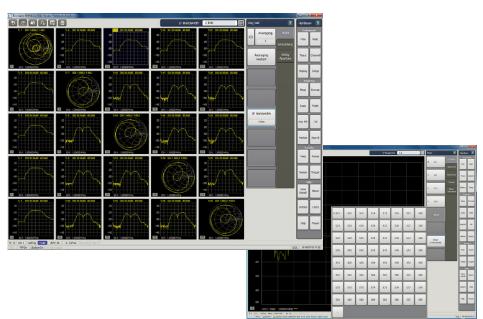


Figure 8. Measurement and setting display

Flexible setting of multi-site measurements

You can set a single stimulus source for multiple test ports at the same time. This feature enables simultaneous and flexible multiport and multi-site measurements. The multi DUT measurement tool helps setup multiport and multi-site measurement by the M9485A. You can drastically increase total test throughput and lower cost of test per device by this capability.

Flexible traces and windows layout

The layout of traces and windows can be flexibly allocated with intuitive drag-and -drop operations. It enables you to overly traces with different channel settings on the same windows.





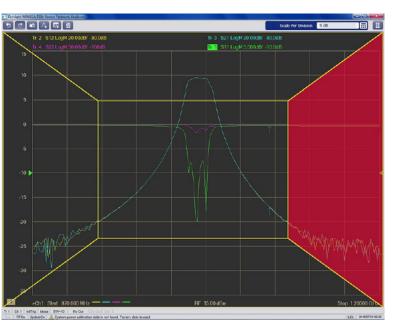


Figure 10. Drag-and-drop operatoin

Powerful Measurement Capability for a Variety of Applications

The M9485A combines the highest RF performance with powerful analysis capabilities that enables you to address a variety of applications and increase test efficiency.

Frequency offset mode, SMC and VMC for mixers

The Scalar Mixer Calibration (SMC) provides the most accurate conversion loss/gain measurements. The Vector Mixer Calibration (VMC) is Keysight's VNA unique feature that enables you to measure the phase and group delay. External sources can be synchronized by the handshake trigger function that realizes high-speed swept LO measurements.

Time domain analysis and gating function for cables, PCB and filters

The M9485A offers comprehensive time domain analysis functions including time gating. The 100,001 maximum points enable the analysis of electrically long DUTs. The Quick Start dialog offers easy setup for complicated time domain setting.

PMAR (power meter as receiver)

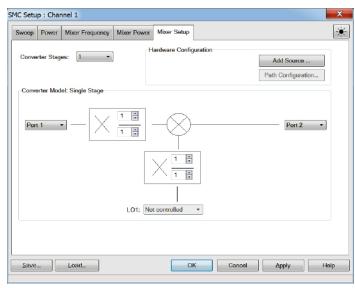
The PMAR plots the measured data of an external power meter/ sensor on the display. This function enables you to monitor RF power levels in amplifier measurements. Also, you can use the power sensor as a scalar detector for measuring devices like frequency converters.

Segment sweep

Features such as IFBW and source power can be set per test port to optimize measurement speed.

Extensive analysis functions

- Equation Editor. The MATLAB functions can be called from the Equation Editor to execute complicated analysis.
- Ripple limit & BW limit (for filter tuning)
- Point limit (for antenna tests)
- Multi peak search
- Fifteen markers per trace
- Trace Max/Min hold for EMC chamber site attenuation





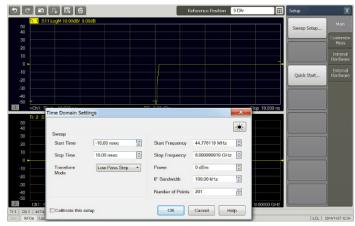


Figure 12. Time domain settings on Quick Start

| Equation Editor | | | | | | | | | × |
|-------------------|--------------|------------|----|-----|---------|--------------|------|---------|-------|
| Equation | | | | | | | | | |
| | | | | | | | | | |
| Enable Equation | <- Backspace | <- | -> | Sto | re Equa | ation | Dele | ste Equ | ation |
| Functions | Trace Data | Parameter | | | | | | | |
| Basio | • | S11 S12 | ^ | 1 | ^ | (| 7 | 8 | 9 |
| acos() asin() | * = | S13 S14 | Ξ | • | = | | 4 | 5 | 6 |
| atan() atan2() | | S21 S22 | | | | | 1 | 2 | 3 |
| conj() cos() | | S23 S24 | | | ' | | _ | - | |
| cpx() | - | S31 | - | + | E | PI | 0 | | +/- |
| Use Short Names | | | | | | | | | |
| Enable Matlab | Import Keybo | oard | | ОК | | <u>C</u> ano | el | Н | elp |

Figure 13. Equation editor

Product Configuration

M9485A

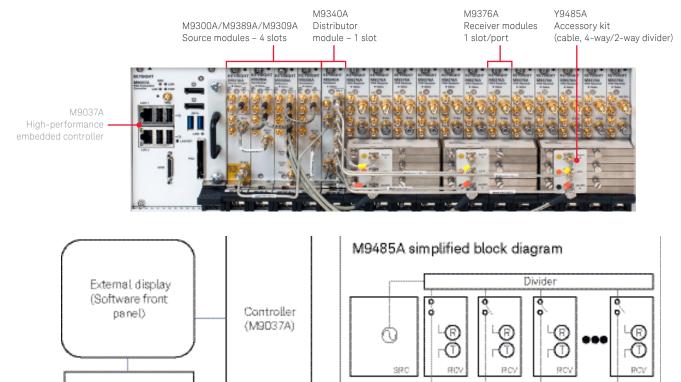


Figure 14. Simplified block diagram

Port1

PXIe chassis (M9018A)

Port 12

M9485A Software Front Panel

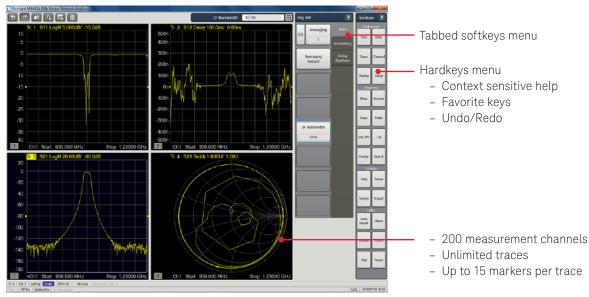


Figure 15. software front panel

Keysight PXIe VNA Comparison



High-performance multiport

True modular expands capabilities



Integrated 2-port VNA in one slot

Flexible, scalable, and re-configurable

| | M9485A | M9370/71/72/73/74/75A |
|---------------------------------------|--|--|
| Frequency | 1 MHz to 9 GHz | 300 kHz to 4, 6.5, 9, 14, 20, or 26.5 GHz |
| Dynamic range, typ @10 Hz IFBW | 142 dB | 122 dB |
| Cycle time, typ (201 pts, 2-port cal) | 5 msec | 11.9 msec |
| Trace noise, typ @10 kHz IFBW | 0.001 dBrms | 0.001 dBrms |
| Source power max. | 15 dBm | 7 dBm |
| # of test ports | Up to 24-ports, 12-ports maximum per chassis | Up to 32-ports in single chassis |
| Multi-site test | YES (with same stimulus, 1 for one system) | YES (with independent stimulus, 1 for 2-port VNA) |
| Options | N-port calibrated meas (551) (mandatory for > 4-port) | N-port calibrated meas (551) (mandatory for > 2-port) |
| | – Time domain (010) | – Time domain (010) |
| | – Frequency offset mode (009) | Advanced VNA features and capabilities (102) |
| Remote control command | Compatible to the E5080A | Compatible to the PNA |

Ordering Information

| Hardware option | |
|-----------------|---|
| M9485A-1xx | X-port test set option. X is available as even number from 4-port (Option 104) to 24-port (Option 124) . |
| | Option 1xx include M9389A, M9309A, and M9340A source modules; M9376A standard receivers, necessary cables, and dividers ¹ . |
| M9485A-300 | PXIe frequency reference |

Software option

| • | |
|-------------------------|-------------------------------|
| M9485A-009 | Frequency offset mode |
| M9485A-010 | Time domain analysis |
| M9485A-551 ² | N-port calibrated measurement |

Accessories

| M9018A | PXIe 18-slot chassis ³ |
|-------------|---|
| M9037A | PXIe high-performance embedded controller |
| Calibration | Electronic and mechanical kits available |

System requirement

| · · | |
|--|--|
| Operating systems | Windows 7 (32 bit and 64 bit) or Windows 8.1 (32-bit and 64-bit) |
| Processor speed | 1.5 GHz dual core (x86 or x64) minimum (2.4 GHz recommended) |
| Available memory | 4 GB minimum (8 GB recommended) |
| Keysight IO libraries (version 17.1 or newer) | Includes: VISA libraries, Keysight Connection Expert, IO Monitor |

1. Includes additional M9040As and one M9021A PCIe cable interface also when the configuration needs. Refer to configuration guide (5992-0758EN) for detail.

 Required for > 4-port configurations. M9485A runs as maximum 4-port receiver configuration without Option 551.

3. M9485A-114 to -124 requires two M9018A chassis.

Literature Resource

| Description | Publication number | Additional information |
|----------------------------|--------------------|------------------------|
| M9485A data sheet | 5992-0756EN | |
| M9485A configuration guide | 5992-0758EN | |

More literature is available on our web site.

Web Resource

Get the latest news, product and support information, application literature and more. http://www.keysight.com/find/m9485a

Evolving Since 1939

Our unique combination of hardware, software, services, and people can help you reach your next breakthrough. We are unlocking the future of technology. From Hewlett-Packard to Agilent to Keysight.







myKeysight

myKeysight

www.keysight.com/find/mykeysight

A personalized view into the information most relevant to you.

http://www.keysight.com/find/emt_product_registration

Register your products to get up-to-date product information and find warranty information.

KEYSIGHT SERVICES Accelerate Technology Adoption. Lower costs

Keysight Services www.keysight.com/find/service

Keysight Services can help from acquisition to renewal across your instrument's lifecycle. Our comprehensive service offerings—one-stop calibration, repair, asset management, technology refresh, consulting, training and more—helps you improve product quality and lower costs.



Keysight Assurance Plans

www.keysight.com/find/AssurancePlans

Up to ten years of protection and no budgetary surprises to ensure your instruments are operating to specification, so you can rely on accurate measurements.

Keysight Channel Partners

www.keysight.com/find/channelpartners

Get the best of both worlds: Keysight's measurement expertise and product breadth, combined with channel partner convenience.

For more information on Keysight Technologies' products, applications or services, please contact your local Keysight office. The complete list is available at: www.keysight.com/find/contactus

Americas

Canada(877) 894 4414Brazil55 11 3351 7010Mexico001 800 254 2440United States(800) 829 4444

Asia Pacific

Australia 1 800 629 485 800 810 0189 China Hong Kong 800 938 693 India 1 800 11 2626 0120 (421) 345 Japan 080 769 0800 Korea 1 800 888 848 Malaysia Singapore 1 800 375 8100 0800 047 866 Taiwan Other AP Countries (65) 6375 8100

Europe & Middle East

United Kingdom

Opt. 2 (FR) Opt. 3 (IT) 0800 0260637

For other unlisted countries:

www.keysight.com/find/contactus (BP-9-7-17)



www.keysight.com/go/quality Keysight Technologies, Inc. DEKRA Certified ISO 9001:2015 Quality Management System

This information is subject to change without notice. © Keysight Technologies, 2017 Published in USA, December 1, 2017 5992-0757EN www.keysight.com

